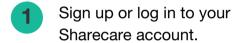


O sharecare

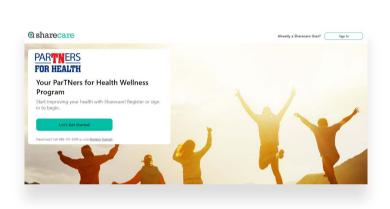
How to Schedule a Screening at a Quest Patient Service Center or Onsite Screening Event

To participate in a biometric screening, you must register for an account first by visiting **stateoftn.sharecare.com**. Once registered, follow these steps to complete your biometric screening by **Nov. 30, 2024**.



2 Navigate to Achieve.

3 Click on the **Programs** tile.



Riometrics >

2/17/20 >

2/17/20 >

8/19/20 >

11/7/19 >

11/7/19 >

11/7/19 >

Systolic

Diastolic

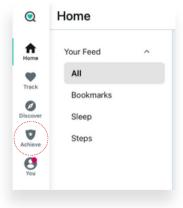
Total Cholesterol

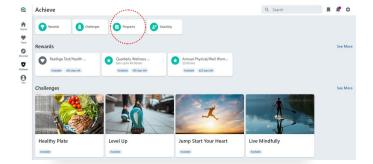
HDL Cholesterol

LDL Cholesterol

Triglycerides

VLDL Cholesterol







O sharecare

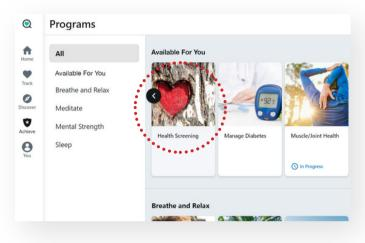
How to Schedule a Screening at a Quest Patient Service Center or Onsite Screening Event



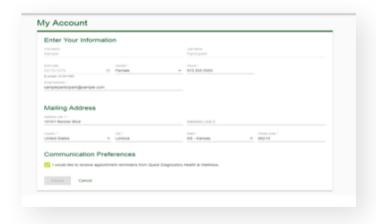
Click on the Health Screening
tile to be directed to the Quest
site to schedule and/or change
your appointment at an event or
Patient Service Center. (First time
users will see a welcome screen
before being directed to the Quest
site.)

After reaching the Quest site, if this is the first time this year, you will need to accept the Terms and Conditions and the Sharecare Consent to continue.

Verify all your information under Enter Your Information and Mailing Address. Select if you would like to receive appointment reminders from Quest. Click Save.







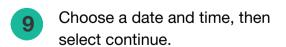


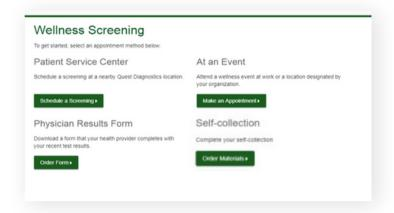
© sharecare

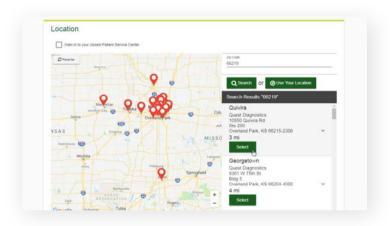
How to Schedule a Screening at a Quest Patient Service Center or Onsite Screening Event

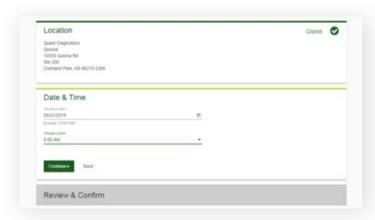


- Once on the home dashboard under Wellness Screening, click on Schedule a Screening if you'd like to schedule an appointment at a Quest Patient Service Center or click Make an Appointment to schedule at an Onsite Event.
- 8 Search for and select a desired location.











O sharecare

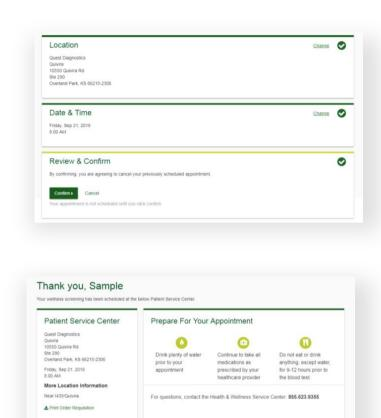
How to Schedule a Screening at a Quest Patient Service Center or Onsite Screening Event



Verify that all appointment details are accurate and select **Confirm.**

*NOTE: Your appointment is **not scheduled** until you select the green **Confirm** button.

Once your appointment has been scheduled you will arrive at the **Confirmation** screen with tips on how to prepare for your appointment.



Have questions? Call 888-741-3390, Monday - Friday 8 a.m. - 8 p.m. CT or visit sharecare.com/tnwellness/biometric-screenings.



Sharecare, Inc. is an independent company that provides health improvement and wellness services for the ParTNers for Health Wellness Program. Information provided by Sharecare is not a substitute for the advice or recommendations of your health care provider.