

Know Your Numbers

Complete your Biometric Screening

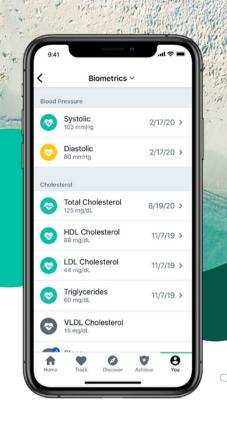
To participate in a biometric screening, you must first register for an account by visiting stateoftn.sharecare.com for instructions. Once registered, follow these steps to complete your biometric screening by Nov. 30, 2024 and earn up to \$200*.

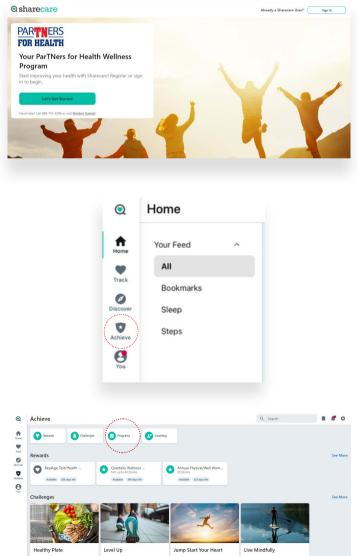


Sign in to your account, or log in to your account through the Sharecare app.

Navigate to Achieve.

Click on the Programs tile.





⊘sharecare

Complete Your Biometric Screening

Δ
т.
~

5

PARTNERS

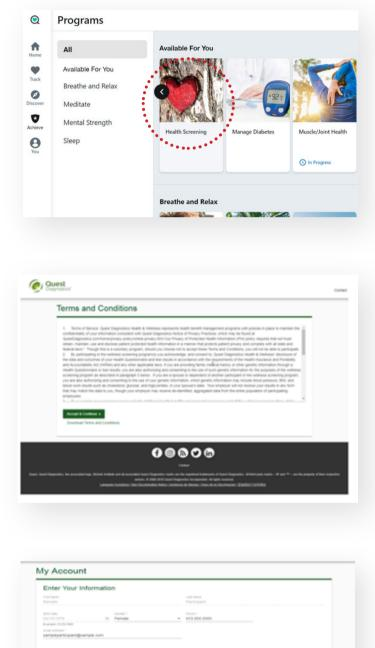
FOR HEALTH

Click on the Health Screening

tile to be directed to the Quest site to schedule and/or alter your appointment at an event or Patient Service Center, download a Physician Results Form or request a home-test kit. (First time users will see a welcome screen before being directed to the Quest site.)

After reaching the Quest site, if this is the first time this year, you will need to accept the Terms and Conditions and the Sharecare Consent to continue.

6 Verify all your information under Enter Your Information and Mailing Address. Select if you would like to receive appointment reminders from Quest. Click Save.



	Address Une 2		
· Lenera	HIS - Marman	- 66210	

⊘sharecare

Complete Your Biometric Screening

Once on home dashboard under Wellness Screening, click on Schedule a Screening if you'd like to schedule an appointment at a Patient Service Center, Make an Appointment to attend a wellness event, Order Form to request a Physician Screening Form or Order Materials to request a home-test kit.

To get started, select an appointment method below.	
Patient Service Center	At an Event
Schedule a screening at a nearby Quest Diagnostics location.	Attend a wellness event at work or a location designated by your organization.
Schedule a Screening	Make an Appointment
Physician Results Form	Self-collection
Download a form that your health provider completes with your recent test results.	Complete your self-collection
Order Form	Order Materials +

Incentives:

PARTNERS

Employees and spouses, complete your screening by Nov. 30, 2024 to earn \$50. If three out of four biometric screening lab values are in-range, you will earn \$125. If your blood pressure targets are also in-range, you will earn an additional \$25.*



Note: You must complete the **RealAge Test** to earn your incentives. Once logged into your account, visit **You > Your RealAge** to get started.

Have questions? Call 888-741-3390, Monday - Friday 8 a.m. - 8 p.m. CT to learn more or visit sharecare.com/tnwellness/biometric-screenings/.



All employees, spouses, adult dependents and retirees enrolled in medical insurance with Partners for Health can complete a biometric screening.

*Incentives are available for active state and higher education employees and spouses who are enrolled in medical insurance with Partners for health.

For information on filing an appeal regarding your 2024 incentive credits, visit sharecare.com/tnwellness/appeals.

Sharecare, Inc. is an independent company that provides health improvement and wellness services for the Partners for Health Wellness Program. Information provided by Sharecare is not a substitute for the advice or recommendations of your health care provider.